


 $$\ensuremath{\mathbb{C}}\xspace$  2023 The Authors Published by the European Association of Geochemistry

# No V-Fe-Zn isotopic variation in basalts from the 2021 Fagradalsfjall eruption

# M.A. Stow<sup>1\*,†</sup>, J. Prytulak<sup>1</sup>, K.W. Burton<sup>1</sup>, G.M. Nowell<sup>1</sup>, E.W. Marshall<sup>2</sup>, S.A. Halldórsson<sup>2</sup>, S. Matthews<sup>2,3</sup>, M.B. Rasmussen<sup>2,‡</sup>, E. Ranta<sup>2,§</sup>, A. Caracciolo<sup>2</sup>

# Abstract

https://doi.org/10.7185/geochemlet.2335



The Earth's mantle is chemically heterogeneous in space and time, which is often reflected by variable isotopic compositions of mantle derived basalts. Basalts from the first 40 days of the 2021 Fagradalsfjall eruption, Reykjanes Peninsula, Iceland, display systematic temporal variations in the ratios of incompatible elements along-side resolvable variations in Sr, Nd and Pb radiogenic isotopes. These variations reflect progressive influx of magma derived from melting of a deeper, more enriched and potentially lithologically distinct source. We use this eruptive time series to conduct the first combined V-Fe-Zn isotope study, exploring the sensitivity of the combined isotopic approach, with particular focus on fingerprinting source lithological variations of the particular focus on fingerprinting source lithological variations in  $V_{\rm e}$  and  $V_{\rm e} = 0.05 \times 10^{-2}$  cm  $= 0.025 \times 10^{-2}$  cm = 0.025

heterogeneity. We find no analytically resolvable change in V ( $\delta^{51}V_{AA}$  between  $-0.95 \pm 0.09 \% 2$  s.d. and  $-0.86 \pm 0.07 \% 2$  s.d.), Fe ( $\delta^{56}Fe_{IRMM-524}$  between  $+0.047 \pm 0.042 \% 2$  s.d. and  $+0.094 \pm 0.049 \% 2$  s.d.) and Zn ( $\delta^{66}Zn_{AA-ETH}$  between  $-0.042 \pm 0.003 \% 2$  s.d. and  $+0.013 \pm 0.027 \% 2$  s.d.) isotopic compositions. The lack of variability in V-Fe-Zn isotopes, despite the evolving trace element and radiogenic isotope ratios, suggests there is no significant contribution of melts from a lithologically distinct (pyroxenite) mantle component under the Reykjanes Peninsula.

Received 30 June 2023 | Accepted 26 September 2023 | Published 30 October 2023

# Introduction

It is widely accepted that crustal recycling has led to the formation of a chemically and isotopically heterogeneous upper mantle. Due to the relative inaccessibility of the mantle reservoir, most information about its composition comes from the study of mantlederived basalts. Variations in the major, trace element and radiogenic isotopic composition of basalts require the presence of chemically enriched and depleted mantle domains (*e.g.*, Hofmann, 1997). Enriched components can exist as pyroxene-rich (pyroxenite/eclogite) lithologies derived from subducted oceanic crust, which are more fusible and melt at a lower solidus temperature than peridotite (*e.g.*, Pertermann and Hirschmann, 2003). Therefore, minor pyroxenite melting can dominate the trace element signature of basalts, making investigation of the spatial extent and characteristics of these heterogeneities challenging.

An emerging approach for investigating potential variation in mantle lithology is to use transition metal stable isotopes (TMI), the most well studied being Fe (*e.g.*, Williams and Bizimis, 2014; Konter *et al.*, 2016; Soderman *et al.*, 2021). At equilibrium, stable isotope fractionation between phases is theoretically controlled by bond strength, with heavier isotopes concentrating in stronger bonds where elements are present in higher oxidation state and lower bond coordination (*e.g.*, Schauble, 2004). Analytically resolvable variations in the magnitude of TMI equilibrium mineralmineral and mineral-melt isotopic fractionation at magmatic temperatures have been both theoretically predicted and directly documented (*e.g.*, Prytulak *et al.*, 2017; Sossi and O'Neill, 2017; Stow *et al.*, 2022). For example, in the case of Fe, the difference in bonding environment and valence between pyroxene and olivine leads to heavier Fe isotopic composition in pyroxene-rich lithologies derived from subducted oceanic crust compared to olivine-rich peridotite (*e.g.*, Williams and Bizimis, 2014). Thus, the transition metal stable isotopic composition of primitive basalts is an attractive prospect for fingerprinting magmatic source lithology.

Although TMI could theoretically track variations in mantle lithology, there is debate about their efficacy. Whether signals of mantle heterogeneity are preserved in primitive basalts depends on the contrast in isotopic composition between the different mantle sources and the proportions of each source melted (*e.g.*, Soderman *et al.*, 2022).

The 2021 Fagradalsfjall eruption on the Reykjanes Peninsula, Iceland, provides a unique opportunity to investigate

<sup>1.</sup> Department of Earth Sciences, Durham University, Durham, UK

<sup>2.</sup> Nordic Volcanological Center, Institute of Earth Sciences, University of Iceland, Reykjavík, Iceland

<sup>3.</sup> Department of Earth Sciences, University of Cambridge, Cambridge, UK

<sup>&</sup>lt;sup>+</sup> Current Address: Department of Earth Sciences, University of Oxford, Oxford, UK

<sup>&</sup>lt;sup>‡</sup> Current Address: Department of Geosciences and Natural Resource Management, University of Copenhagen, Copenhagen, Denmark

<sup>§</sup> Current Address: Department of Geosciences and Geography, University of Helsinki, Helsinki, Finland

<sup>\*</sup> Corresponding author (Email: madeleine.stow@earth.ox.ac.uk)

the relationship between potential mantle lithological heterogeneity and the transition metal stable isotope composition of basalts. Continuous eruption and high-resolution sampling of basaltic material occurred from 19 March to 18 September 2021. The Fagradalsfjall time series is an ideal sample set for several reasons:

- It is generally accepted that the mantle beneath Iceland, and the Reykjanes peninsula specifically, is lithologically heterogeneous and contains various depleted and enriched domains (*e.g.*, Maclennan, 2008; Shorttle and Maclennan, 2011; Rasmussen *et al.*, 2020; Harðardóttir *et al.*, 2022).
- 2. The Fagradalsfjall basalts display systematic temporal variations in trace element compositions over the first 40 days of the eruption, which requires the melting of chemically, and potentially lithologically, distinct sources (Bindeman *et al.*, 2022; Halldórsson *et al.*, 2022). Increases in La/Yb and K<sub>2</sub>O/TiO<sub>2</sub> suggest recharge of melts derived from a more enriched source during the eruption, consistent with increasing  $^{206}$ Pb/ $^{204}$ Pb and  $^{87}$ Sr/ $^{86}$ Sr, and decreasing  $^{143}$ Nd/ $^{144}$ Nd (Halldórsson *et al.*, 2022).
- 3. The basalts have high MgO content (8.8–10 wt. %) and show no evidence for crustal assimilation or long-term crustal storage (Bindeman *et al.*, 2022; Halldórsson *et al.*, 2022; Kahl *et al.*, 2023). Therefore, the geochemical variability of these primitive basalts most likely reflects variation in the mantle source.

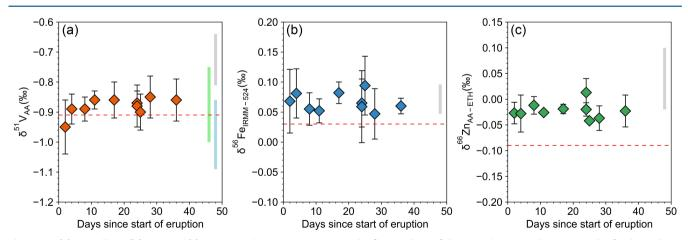
This work provides the first combined V, Fe and Zn stable isotope investigation of mantle-derived basalts. Iron, V and Zn are concentrated in different mineral phases with distinct equilibrium mineral-melt fractionation factors controlled by mineral bonding environment. Therefore, Fe, V and Zn should have distinctive responses to variations in mantle lithology. It follows that the combination of the three systems likely provides better constraint than any one system in isolation. Iron isotopes have been used to infer the presence of pyroxene-rich domains in mantle sources (*e.g.*, Williams and Bizimis, 2014; Konter *et al.*, 2016; Nebel *et al.*, 2019; Soderman *et al.*, 2021). The influence of lithological heterogeneity on V isotopes is less well constrained; however, several studies report V isotopic compositions of Icelandic lavas, which can be compared to the Fagradalsfjall data (Prytulak et al., 2013, 2017; Novella et al., 2020). It is debated whether Zn isotopes are fractionated during partial melting of distinct lithologies (e.g., Doucet et al., 2016; Day et al., 2022), or if variation is largely controlled by kinetic fractionation during melt or fluid percolation (Huang et al., 2019; Fang et al., 2022). Finally, Fe and V are redox sensitive elements whereas Zn is a monovalent element in terrestrial systems. Consequently, potential redox variations will not directly influence Zn isotopic fractionation, but may influence Fe and V (e.g., Stow et al., 2022). Thus, a multi-isotope approach can address existing uncertainties by evaluating the relationships between the three isotope systems. The Fagradalsfjall basalts and their well-characterised secular chemical variations provide an opportunity to evaluate the sensitivity of V-Fe-Zn variations to potential changes in parameters such as oxygen fugacity, partial melting, and lithological heterogeneity.

### Methods

We determined the V, Fe and Zn stable isotopic compositions of 10 glassy basalts erupted between 21 March and 24 April 2021, which capture the full breadth of trace element variability during the overall eruption. These are newly prepared aliquots of the same samples analysed by Halldórsson *et al.* (2022). Chemical separation and isotope ratio measurements were carried out in the Arthur Holmes Isotope Geology Laboratory, Durham University. The column chromatography procedure quantitatively separated V, Fe and Zn from the same sample digestion. See the Supplementary Information for a full description of the methods. Analytical uncertainties, reported as 2 s.d., are typically <0.1 ‰ for  $\delta^{51}$ V, <0.05 ‰ for  $\delta^{56}$ Fe and <0.03 ‰ for  $\delta^{66}$ Zn (see Table S-1).

#### Results and Discussion

The first order observation of this study is that there is no analytically resolvable temporal variation in V, Fe or Zn isotopic compositions of the Fagradalsfjall basalts over the first 40 days of the eruption (Fig. 1; Table S-1). There are limited published Icelandic V-Fe-Zn data for comparison, but the basalts have similar isotopic compositions to mafic samples (<50 wt. % whole rock SiO<sub>2</sub>) from Hekla volcano (grey bars in Fig. 1;



**Figure 1** (a) Vanadium, (b) iron and (c) zinc isotopic compositions over the first 40 days of the eruption. Error bars are 2 s.d. of at least three measurements of each sample. Red dashed lines show estimates of the Bulk Silicate Earth (BSE);  $\delta^{51}V_{AA} = -0.91 \pm 0.09 \%$  (Qi *et al.*, 2019),  $\delta^{56}Fe_{IRMM-524} = +0.030 \pm 0.007 \%$  (Sossi *et al.*, 2016) and  $\delta^{66}Zn_{AA-ETH} = -0.09 \pm 0.08 \%$  (Fang *et al.*, 2022). Grey vertical bands indicate the ranges of V (Prytulak *et al.*, 2017), Fe (Schuessler *et al.*, 2009) and Zn (Chen *et al.*, 2013) isotopic compositions in lavas from Hekla volcano with whole rock SiO<sub>2</sub> < 50 wt. %. Vertical blue and green bars indicate the ranges of V isotopic compositions in basalts from the Reykjanes Ridge (Novella *et al.*, 2020) and Reykjanes Peninsula (Prytulak *et al.*, 2013).



Schuessler *et al.*, 2009; Chen *et al.*, 2013; Prytulak *et al.*, 2017). In addition,  $\delta^{51}$ V values are within error of basalts from the Reykjanes Ridge (blue bar in Fig. 1a; Novella *et al.*, 2020) and Reykjanes Peninsula (green bar in Fig. 1a; Prytulak *et al.*, 2013).

The Fagradalsfjall basalts display a greater variation in major and trace element compositions over the first 40 days of the eruption than have been observed in historical lavas from the Reykjanes Peninsula (Halldórsson *et al.*, 2022). Bindeman *et al.* (2022) and Halldórsson *et al.* (2022) proposed similar models to explain these geochemical variations. A depleted melt sourced from shallow mantle melting is thought to dominate the initial eruptive products. Enriched melts derived from deeper and lower degrees of mantle melting became more significant as the eruption proceeded. Rapid mixing of depleted and enriched melts occurs in the deep magma reservoir which feeds the eruption, generating the linear trends observed in the trace elements (Halldórsson *et al.*, 2022). However, there is no correlation between V-Fe-Zn isotopes and K<sub>2</sub>O/TiO<sub>2</sub> or La/Yb (Fig. 2), the parameters used to demonstrate progressive contribution of melts derived from a deeper and/or more enriched source (Halldórsson *et al.*, 2022).

The Fagradalsfjall basalts also record resolvable variation in Sr, Nd and Pb isotopic compositions over the first 40 days of the eruption, which are likewise thought to reflect the presence of melts from distinct mantle sources (Halldórsson *et al.*, 2022). There is also no correlation between V-Fe-Zn isotopes and Sr, Nd or Pb isotopes (Figs. 2, S-4).

Although there is no variation in V-Fe-Zn isotopes at Fagradalsfjall, several previous studies of ocean island basalts have observed correlations between  $\delta^{56}$ Fe and the ratios of trace elements and radiogenic isotopes. These studies suggest that heavy Fe isotope signatures are at least in part inherited from an isotopically heavy pyroxene-bearing source (*e.g.*, Konter *et al.*, 2016; Nebel *et al.*, 2019; Soderman *et al.*, 2021; Shi *et al.*, 2022). However, these studies often analyse samples erupted from multiple volcanic vents across different islands, and are therefore not directly comparable to the Fagradalsfjall eruption. To facilitate a more direct comparison, we plot a selection of the literature

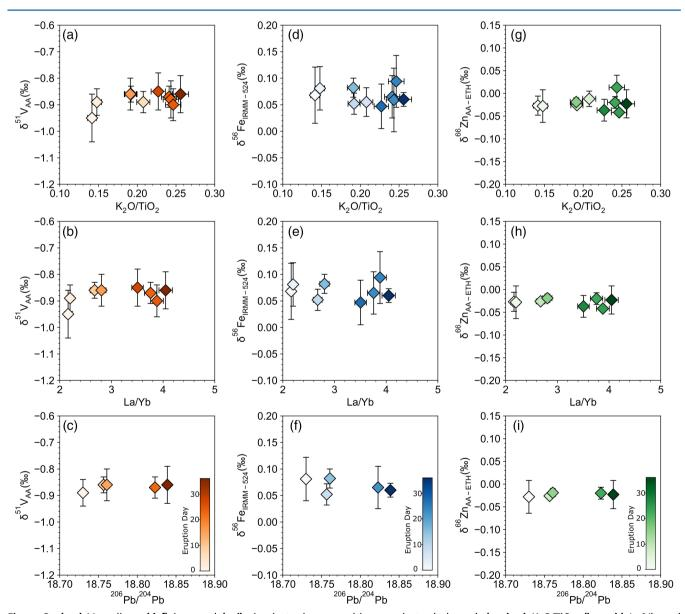


Figure 2 (a–c) Vanadium, (d–f) iron and (g–i) zinc isotopic compositions against whole rock (a, d, g)  $K_2O/TiO_2$ , (b, e, h) La/Yb and (c, f, i)  $^{206}Pb/^{204}Pb$  from Halldórsson et al. (2022). The more enriched melts have higher La/Yb,  $K_2O/TiO_2$  and  $^{206}Pb/^{204}Pb$ . The colour bar indicates the day the sample was erupted. Plots of isotopic composition against Sr and Nd isotopes are shown in Figure S-4.

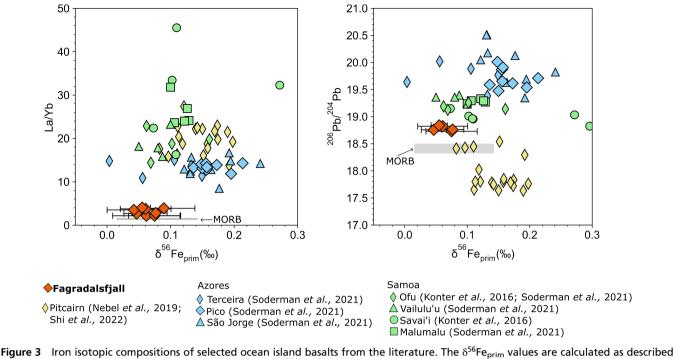


Figure 3 Iron isotopic compositions of selected ocean island basalts from the literature. The  $\delta^{30}$ Fe<sub>prim</sub> values are calculated as described in the Supplementary Information. The MORB La/Yb and <sup>206</sup>Pb/<sup>204</sup>Pb values are from Gale *et al.* (2013), and MORB  $\delta^{56}$ Fe<sub>prim</sub> values from Sossi *et al.* (2016).

data where at least four samples are from the same volcanic island, and where the presence of a pyroxene-bearing source has been proposed (Fig. 3). Although the Fagradalsfjall basalts do display resolvable variations in trace element and radiogenic isotope ratios, these ranges are much smaller than those observed in the other ocean island basalts. It is perhaps not surprising that the Fagradalsfjall basalts display no change in Fe isotopic composition. Although minor amounts of pyroxenite are required to explain some of the changes in the trace element and radiogenic isotope compositions of the basalts (i.e. <10-20 % pyroxenite melt; see Supplementary Information), this amount would be insufficient to drive changes in basalt  $\delta^{56}$ Fe. A binary mixing model (Fig. S-3) demonstrates that a contribution of at least 40–50 % enriched melt with  $\delta^{56}$ Fe > 0.2 ‰ is generally required to generate resolvable Fe isotopic variation. Therefore, the lack of variation in  $\delta^{56}$ Fe in the Fagradalsfjall basalts is consistent with the lack of a volumetrically significant contribution of melts from a lithologically distinct source with a heavy Fe isotopic composition.

The controls on V and Zn isotope fractionation during mantle melting are not as well constrained as for Fe, but we can examine covariations between the three systems to investigate the drivers of isotopic fractionation. Previous empirical and modelling studies have suggested that V isotopes are insensitive to the presence of pyroxenite lithologies (Novella *et al.*, 2020; Soderman *et al.*, 2022). The lack of correlation between  $\delta^{56}$ Fe and  $\delta^{51}$ V in the Fagradalsfjall basalts supports this inference. In addition, the lack of correlation between these two redox sensitive elements suggests that there is no variation in mantle oxygen fugacity.

Previous studies suggest that Zn isotopic variability may be controlled by kinetic fractionation during percolation of melts and/or fluids through the mantle, and consequently hybridised mantle should have more variable  $\delta^{66}$ Zn than peridotites (Huang *et al.*, 2019; Fang *et al.*, 2022). Therefore, the lack of covariation between Fe and Zn isotopes in the Fagradalsfjall basalts also supports the lack of a volumetrically significant contribution of melts from an enriched source. This work has explored the sensitivity of a novel combination of three isotope systems (V, Fe and Zn) with contrasting chemical behaviours. In the case of the Fagradalsfjall high resolution eruptive time series, the lack of V-Fe-Zn isotopic variation suggests that there is no significant contribution of melts from a pyroxenite source. However, a multi-isotope approach still holds promise in identifying and disentangling processes and components involved in the generation of mantle-derived basalts.

#### Acknowledgements

MAS was supported by a NERC IAPETUS Doctoral Training Programme (NE/L002590/1) studentship. EWM, SAH, SM, AC, MBR and ER were supported by the Icelandic Research Fund, grant number 228933-051 and by the Department of Civil Protection and Emergency Management. This work was greatly improved by detailed reviews from M. Bizimis and an anonymous reviewer, and the comments and efficient editorial handling of R. Fonseca.

Editor: Raúl Fonseca

#### Data Access Statement

All data generated during this study are included in the published article and the Supplementary Information.

#### Additional Information

**Supplementary Information** accompanies this letter at https://www.geochemicalperspectivesletters.org/article2335.



© 2023 The Authors. This work is distributed under the Creative Commons Attribution 4.0 License, which permits unrestricted use,

distribution, and reproduction in any medium, provided the original author and source are credited. Additional information



is available at http://www.geochemicalperspectivesletters.org/ copyright-and-permissions.

Cite this letter as: Stow, M.A., Prytulak, J., Burton, K.W., Nowell, G.M., Marshall, E.W., Halldórsson, S.A., Matthews, S., Rasmussen, M.B., Ranta, E., Caracciolo, A. (2023) No V-Fe-Zn isotopic variation in basalts from the 2021 Fagradalsfjall eruption. *Geochem. Persp. Let.* 27, 54–58. https:// doi.org/10.7185/geochemlet.2335

## References

- BINDEMAN, I.N., DEEGAN, F.M., TROLL, V.R., THORDARSON, T., HOSKULDSSON, Á., MORELAND, W.M., ZORN, E.U., SHEVCHENKO, A.V., WALTER, T.R. (2022) Diverse mantle components with invariant oxygen isotopes in the 2021 Fagradalsfjall eruption, Iceland. *Nature Communications* 13, 3737. https:// doi.org/10.1038/s41467-022-31348-7
- CHEN, H., SAVAGE, P.S., TENG, F.-Z., HELZ, R.T., MOYNIER, F. (2013) Zinc isotope fractionation during magmatic differentiation and the isotopic composition of the bulk Earth. *Earth and Planetary Science Letters* 369–370, 34–42. https:// doi.org/10.1016/j.epsl.2013.02.037
- DAY, J.M.D., MOYNIER, F., ISHIZUKA, O. (2022) A partial melting control on the Zn isotope composition of basalts. *Geochemical Perspectives Letters* 23, 11–16. https://doi.org/10.7185/geochemlet.2230
- DOUCET, L.S., MATTIELLI, N., IONOV, D.A., DEBOUGE, W., GOLOVIN, A.V. (2016) Zn isotopic heterogeneity in the mantle: A melting control? *Earth and Planetary Science Letters* 451, 232–240. https://doi.org/10.1016/j.epsl.2016.06.040
- FANG, S.-B., HUANG, J., ZHANG, X.-C., IONOV, D.A., ZHAO, Z.-F., HUANG, F. (2022) Zinc isotope fractionation in mantle rocks and minerals, and a revised 8<sup>66</sup>Zn value for the Bulk Silicate Earth. *Geochimica et Cosmochimica Acta* 338, 79–92. https://doi.org/10.1016/j.gca.2022.10.017
- GALE, A., DALTON, C.A., LANGMUIR, C.H., SU, Y., SCHILLING, J.-G. (2013) The mean composition of ocean ridge basalts. *Geochemistry, Geophysics, Geosystems* 14, 489–518. https://doi.org/10.1029/2012GC004334
- HALLDÓRSSON, S.A., MARSHALL, E.W., CARACCIOLO, A., MATTHEWS, S., BALI, E., RASMUSSEN, M.B., RANTA, E., ROBIN, J.G., GUDFINNSSON, G.H., SIGMARSSON, O., MACLENNAN, J., JACKSON, M.G., WHITEHOUSE, M.J., JEON, H., VAN DER MEER, Q.H.A., MIBEI, G.K., KALLIOKOSKI, M.H., REPCZYNSKA, M.M., RÚNARSDÓTTIR, R.H., SIGURDSSON, G., PEFFERE, M.A., SCOTT, S.W., KJARTANSDÓTTIR, R., KLEINE, B.I., OPPENHEIMER, C., AIUPPA, A., ILYINSKAYA, E., BITETTO, M., GIUDICE, G., STEFÁNSSON, A. (2022) Rapid shifting of a deep magmatic source at Fagradalsfjall volcano, Iceland. *Nature* 609, 529–534. https://doi.org/10.1038/s41586-022-04981-x
- HARDARDÓTTIR, S., MATTHEWS, S., HALLDÓRSSON, S.A., JACKSON, M.G. (2022) Spatial distribution and geochemical characterization of Icelandic mantle endmembers: Implications for plume geometry and melting processes. *Chemical Geology* 604, 120930. https://doi.org/10.1016/j.chemgeo.2022. 120930
- HOFMANN, A.W. (1997) Mantle geochemistry: the message from oceanic volcanism. Nature 385, 219–229. https://doi.org/10.1038/385219a0
- HUANG, J., ACKERMAN, L., ZHANG, X.-C., HUANG, F. (2019) Mantle Zn Isotopic Heterogeneity Caused by Melt-Rock Reaction: Evidence From Fe-Rich Peridotites and Pyroxenites From the Bohemian Massif, Central Europe. Journal of Geophysical Research: Solid Earth 124, 3588–3604. https://doi. org/10.1029/2018JB017125
- KAHL, M., MUTCH, E.J.F., MACLENNAN, J., MORGAN, D.J., COUPERTHWAITE, F., BALI, E., THORDARSON, T., GUDFINNSSON, G.H., WALSHAW, R., BUISMAN, I., BUHRE, S., VAN DER MEER, Q.H.A., CARACCIOLO, A., MARSHALL, E.W., RASMUSSEN, M.B., GALLAGHER, C.R., MORELAND, W.M., HÖSKULDSSON, A., ASKEW, R.A. (2023) Deep magma mobilization years before the 2021 CE Fagradalsfjall eruption, Iceland. *Geology* 51, 184–188. https://doi.org/10. 1130/G50340.1
- KONTER, J.G., PIETRUSZKA, A.J., HANAN, B.B., FINLAYSON, V.A., CRADDOCK, P.R., JACKSON, M.G., DAUPHAS, N. (2016) Unusual δ<sup>56</sup>Fe values in Samoan rejuvenated lavas generated in the mantle. *Earth and Planetary Science Letters* 450, 221–232. https://doi.org/10.1016/j.epsl.2016.06.029
- MACLENNAN, J. (2008) Lead isotope variability in olivine-hosted melt inclusions from Iceland. Geochimica et Cosmochimica Acta 72, 4159–4176. https://doi.org/10. 1016/j.gca.2008.05.034
- NEBEL, O., SOSSI, P.A., BÉNARD, A., ARCULUS, R.J., YAXLEY, G.M., WOODHEAD, J.D., DAVIES, D.R., RUTTOR, S. (2019) Reconciling petrological and isotopic mixing mechanisms in the Pitcairn mantle plume using stable Fe isotopes. *Earth* and Planetary Science Letters 521, 60–67. https://doi.org/10.1016/j.epsl.2019. 05.037

- NOVELLA, D., MACLENNAN, J., SHORITLE, O., PRYTULAK, J., MURTON, B.J. (2020) A multiproxy investigation of mantle oxygen fugacity along the Reykjanes Ridge. *Earth and Planetary Science Letters* 531, 115973. https://doi.org/10.1016/j. epsl.2019.115973
- PERTERMANN, M., HIRSCHMANN, M.M. (2003) Partial melting experiments on a MORB-like pyroxenite between 2 and 3 GPa: Constraints on the presence of pyroxenite in basalt source regions from solidus location and melting rate. *Journal of Geophysical Research: Solid Earth* 108, 2125. https://doi. org/10.1029/2000JB000118
- PRYTULAK, J., NIELSEN, S.G., IONOV, D.A., HALLIDAY, A.N., HARVEY, J., KELLEY, K.A., NIU, Y.L., PEATE, D.W., SHIMIZU, K., SIMS, K.W.W. (2013) The stable vanadium isotope composition of the mantle and mafic lavas. *Earth and Planetary Science Letters* 365, 177–189. https://doi.org/10.1016/j.epsl.2013. 01.010
- PRYTULAK, J., SOSSI, P.A., HALLIDAY, A.N., PLANK, T., SAVAGE, P.S., WOODHEAD, J.D. (2017) Stable vanadium isotopes as a redox proxy in magmatic systems? *Geochemical Perspectives Letters* 3, 75–84. https://doi.org/10.7185/ geochemlet.1708
- QI, Y.-H., WU, F., IONOV, D.A., PUCHTEL, I.S., CARLSON, R.W., NICKLAS, R.W., YU, H.-M., KANG, J.-T., LI, C.-H., HUANG, F. (2019) Vanadium isotope composition of the Bulk Silicate Earth: Constraints from peridotites and komatiites. *Geochimica et Cosmochimica Acta* 259, 288–301. https://doi. org/10.1016/j.gca.2019.06.008
- RASMUSSEN, M.B., HALLDÓRSSON, S.A., GIBSON, S.A., GUDFINNSSON, G.H. (2020) Olivine chemistry reveals compositional source heterogeneities within a tilted mantle plume beneath Iceland. *Earth and Planetary Science Letters* 531, 116008. https://doi.org/10.1016/j.epsl.2019.116008
- SCHAUBLE, E.A. (2004) Applying Stable Isotope Fractionation Theory to New Systems. *Reviews in Mineralogy and Geochemistry* 55, 65–111. https://doi. org/10.2138/gsrmg.55.1.65
- SCHUESSLER, J.A., SCHOENBERG, R., SIGMARSSON, O. (2009) Iron and lithium isotope systematics of the Hekla volcano, Iceland — Evidence for Fe isotope fractionation during magma differentiation. *Chemical Geology* 258, 78–91. https://doi.org/10.1016/j.chemgeo.2008.06.021
- SHI, J.-H., ZENG, G., CHEN, L.-H., HANYU, T., WANG, X.-J., ZHONG, Y., XIE, L.-W., XIE, W.-L. (2022) An eclogitic component in the Pitcairn mantle plume: Evidence from olivine compositions and Fe isotopes of basalts. *Geochimica et Cosmochimica Acta* 318, 415–427. https://doi.org/10.1016/j. gca.2021.12.017
- SHORTTLE, O., MACLENNAN, J. (2011) Compositional trends of Icelandic basalts: Implications for short–length scale lithological heterogeneity in mantle plumes. *Geochemistry, Geophysics, Geosystems* 12, Q11008. https://doi. org/10.1029/2011GC003748
- SODERMAN, C.R., MATTHEWS, S., SHORTTLE, O., JACKSON, M.G., RUTTOR, S., NEBEL, O., TURNER, S., BEIER, C., MILLET, M.-A., WIDOM, E., HUMAYUN, M., WILLIAMS, H.M. (2021) Heavy 8<sup>57</sup>Fe in ocean island basalts: A non-unique signature of processes and source lithologies in the mantle. *Geochimica et Cosmochimica Acta* 292, 309–332. https://doi.org/10.1016/j.gca.2020.09.033
- SODERMAN, C.R., SHORTTLE, O., MATTHEWS, S., WILLIAMS, H.M. (2022) Global trends in novel stable isotopes in basalts: Theory and observations. *Geochimica et Cosmochimica Acta* 318, 388–414. https://doi.org/10.1016/j.gca.2021.12.008
- SOSSI, P.A., O'NEILL, H.ST.C. (2017) The effect of bonding environment on iron isotope fractionation between minerals at high temperature. *Geochimica et Cosmochimica Acta* 196, 121–143. https://doi.org/10.1016/j.gca.2016.09.017
- SOSSI, P.A., NEBEL, O., FODEN, J. (2016) Iron isotope systematics in planetary reservoirs. *Earth and Planetary Science Letters* 452, 295–308. https://doi.org/10. 1016/j.epsl.2016.07.032
- STOW, M.A., PRYTULAK, J., HUMPHREYS, M.C.S., NOWELL, G.M. (2022) Integrated petrological and Fe-Zn isotopic modelling of plutonic differentiation. *Geochimica et Cosmochimica Acta* 320, 366–391. https://doi.org/10.1016/j. gca.2021.12.018
- WILLIAMS, H.M., BIZIMIS, M. (2014) Iron isotope tracing of mantle heterogeneity within the source regions of oceanic basalts. *Earth and Planetary Science Letters* 404, 396–407. https://doi.org/10.1016/j.epsl.2014.07.033

