

 $$\ensuremath{\mathbb{C}}\xspace$  2024 The Authors Published by the European Association of Geochemistry

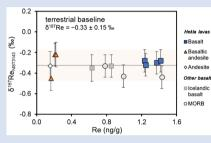
# Rhenium elemental and isotopic variations at magmatic temperatures

W. Wang<sup>1\*</sup>, A.J. Dickson<sup>1</sup>, M.A. Stow<sup>2</sup>, M. Dellinger<sup>3,4</sup>, K.W. Burton<sup>3</sup>, P.S. Savage<sup>5</sup>, R.G. Hilton<sup>2</sup>, J. Prytulak<sup>3</sup>

https://doi.org/10.7185/geochemlet.2402

ACCESS

# Abstract



Recent analytical advances in the measurement of rhenium (Re) isotope ratios allow its potential as a palaeoredox and chemical weathering proxy to be explored. However, a successful isotopic proxy must be grounded by an understanding of its composition and behaviour in the solid Earth. Here, we present Re concentrations and Re isotopic ( $\delta^{187}$ Re) compositions for a well-characterised sequence of lavas from Hekla volcano, Iceland. The concentration of Re varies from 0.02 to 1.4 ng/g, decreasing from basalt to more evolved lavas. We show that the crystallisation and removal of magnetite is responsible for the Re decrease in this system. By contrast,  $\delta^{187}$ Re values for the same suite of samples show a relatively narrow range (-0.45 to -0.22 ‰), suggesting minimal resolvable Re isotope fractionation

between magnetite and the silicate melt. Together with other samples, including mid-ocean ridge basalts, these first igneous data can be used to estimate a baseline for terrestrial materials ( $\delta^{187}$ Re =  $-0.33 \pm 0.15$  %, 2 s.d., n = 14), from which low-temperature Re isotope variations in Earth's surficial environments can be assessed, alongside the global isotope mass balance of Re.

Received 10 March 2023 | Accepted 5 December 2023 | Published 9 January 2024

# Introduction

Rhenium (Re) is one of the rarest elements in the Earth's crust, with an estimated abundance of ~0.93 ng/g and 0.2-2 ng/g in oceanic and continental crust, respectively (Peucker-Ehrenbrink and Jahn, 2001; Sun et al., 2003a, 2003b). The Re concentration of the primitive mantle is ~0.28 ng/g, compared to 0.12-0.18 ng/g in the depleted mantle (McDonough and Sun, 1995; Hauri and Hart, 1997). There appears to be a "missing" Re component from the upper mantle (e.g., Sun et al., 2003b; Xue and Li, 2022), and there is a clear need for better constraints on the magmatic behaviour of Re. Whilst Re is known to be incompatible in most silicate phases, such as olivine and clinopyroxene (Righter et al., 2004; Mallmann and O'Neill, 2007), the sulfur and oxygen fugacity ( $fS_2$  and  $fO_2$ ) controls on Re partitioning appear to be complicated. For example, Re is predicted to behave as a lithophile element under sulfide-poor and/or relatively oxidised conditions (such as during differentiation of arc magmas), whereas Re behaves as a chalcophile in reduced mid-ocean ridge basalt (MORB) type mantle and becomes more compatible with lower fO<sub>2</sub> (Fonseca et al., 2007; Mallmann and O'Neill, 2007); oxides such as magnetite can also potentially host Re (Righter et al., 1998; Li, 2014).

Rhenium has two isotopes, <sup>187</sup>Re and <sup>185</sup>Re, which comprise ~63 % and 37 % of natural Re, respectively. The <sup>187</sup>Re isotope is radioactive, but decays with a very long half-life  $(4.12 \times 10^{10} \text{ yr}; \text{ Smoliar et al., 1996})$ , making the isotope ratio of <sup>187</sup>Re and <sup>185</sup>Re more analogous to a stable isotope system (Miller et al., 2009). Rhenium is a redox-sensitive element (common valence states: 4+, 6+ and 7+), and because Re isotopes may be fractionated by redox and/or weathering processes (Miller et al., 2015), the Re isotopic composition (denoted as  $\delta^{187}\text{Re} = [(^{187}\text{Re}/^{185}\text{Re})_{\text{sample}}/(^{187}\text{Re}/^{185}\text{Re})_{\text{NIST3143}} - 1] \times$ 1000) of ancient sediments holds the potential to infer changes in seafloor redox and/or global weathering intensity (Dickson et al., 2020; Dellinger et al., 2021). There is a growing dataset of Re isotopic compositions of seawater and river waters (Dickson et al., 2020; Dellinger et al., 2021). However, due partly to analytical challenges, few  $\delta^{187}$ Re measurements exist on igneous materials, limited to meteorites (Liu et al., 2017) and standard reference materials (Dellinger et al., 2020). No studies have investigated the behaviour of Re isotopes during magmatic processes on Earth. Additionally, our understanding of the Re isotopic composition of the mantle is currently limited. These features need to be resolved to establish a terrestrial baseline that can be compared with  $\delta^{187}\!\text{Re}$  values of weathered materials, and to assess the global isotope mass balance of Re (Dickson et al., 2020).

<sup>1.</sup> Centre of Climate, Ocean and Atmosphere, Department of Earth Sciences, Royal Holloway University of London, Egham, UK

<sup>2.</sup> Department of Earth Sciences, University of Oxford, Oxford, UK

<sup>3.</sup> Department of Earth Sciences, Durham University, Durham, UK

<sup>4.</sup> Environnements Dynamiques et Territoires de la Montagne (EDYTEM), CNRS - Université Savoie Mont-Blanc, Le Bourget du Lac, France

<sup>5.</sup> School of Earth and Environmental Sciences, University of St. Andrews, St Andrews, UK

<sup>\*</sup> Corresponding author (emails: wenhao.wang@rhul.ac.uk, ww1n15@southamptonalumni.ac.uk)

#### **Materials and Methods**

We present Re concentrations and isotopic compositions for a well-characterised sequence of lavas from Hekla volcano, Iceland. The analysed Hekla lavas cover a compositional range from basalt to dacite (46–69 wt. % SiO<sub>2</sub>), which have been interpreted as a differentiation sequence with or without contribution of minor amphibolite melting (Sigmarsson *et al.*, 1992, 2022; Savage *et al.*, 2011; Geist *et al.*, 2021; Supplementary Information). We also present results of Re isotope analysis for two unrelated Icelandic volcanic samples (RP80C-1 and BUR20-09) and three MORB samples spanning the Atlantic, Pacific and Indian Oceans (RDL DR30, CYP78 12-35 and MD57 D'10-1, respectively; Supplementary Information).

The Re concentrations of the samples were determined *via* isotope dilution and isoamylol liquid-liquid extraction method (Birck *et al.*, 1997). The low Re concentrations of these samples mean that a mass of 1–10 g is necessary for the precise determination of stable Re isotopes ( $\delta^{187}$ Re). Chemical separation of Re was conducted using a three-step AG1-X8 anion exchange column procedure, following newly established methods by Dellinger *et al.* (2020) and Dickson *et al.* (2020). Rhenium isotopes were measured using the multi-collector ICP-MS (Neptune Plus) instrument at Royal Holloway University of London. All the  $\delta^{187}$ Re results are reported relative to the NIST SRM 3143 standard. Details of the analytical methods and all Re data for this study are given in Supplementary Information and Tables S-1 and S-2.

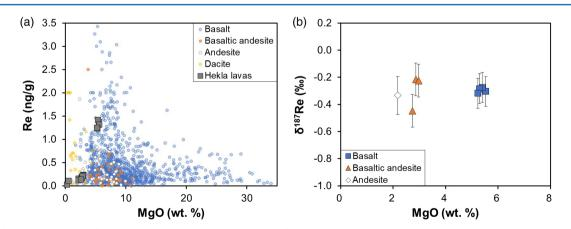
#### Results

The accuracy of the methods has been validated through the analysis of standard reference materials; the yielded  $\delta^{187}$ Re values of BHVO-2, BIR-1, BCR-2 and MAG-1 are consistent with literature values (Table S-1). The measured Re concentrations of the Hekla suite were the highest in the basalt samples (1.23–1.42 ng/g), and sharply decreased with decreasing MgO from 0.17–0.23 ng/g in the basaltic andesite to 0.13–0.15 ng/g in the andesite and 0.021–0.026 ng/g in the dacite (Fig. 1a; Table S-2). The  $\delta^{187}$ Re values of the Hekla lavas ranged from  $-0.28 \pm 0.11$  ‰ to  $-0.32 \pm 0.11$  ‰ and from  $-0.22 \pm 0.11$  ‰ to  $-0.45 \pm 0.12$  ‰ for the basalt and basaltic andesites, respectively, and a composition of  $-0.33 \pm 0.14$  ‰ (2 s.d.) was measured in an andesitic sample (Fig. 1b; Table S-2). It was not

possible to analyse dacitic samples for Re isotopes because of their extremely low Re concentrations. The  $\delta^{187}$ Re values of two other Icelandic basalt samples,  $-0.35 \pm 0.13 \%$  to  $-0.33 \pm 0.11 \%$ , were within the range of the Hekla suite. The three MORB samples exhibited Re concentrations of 0.78-1.43 ng/g and similar Re isotopic compositions of  $-0.33 \pm 0.11 \%$  to  $-0.44 \pm 0.11 \%$ .

#### Discussion

Evolution of Re during magmatic processes at Hekla volcano. The co-variations of Re with vanadium (V) and TiO<sub>2</sub> provide a clue to the partitioning behaviour of Re within the Hekla suite. We demonstrate a concurrent removal of Re and V (Fig. 2a) during magmatic evolution; there is also a decreasing trend in Re concentrations with decreasing TiO<sub>2</sub> (from 4.5 to 0.3 wt. %; Fig. 2b). In the Hekla lavas, oxide minerals, such as (titano)magnetite, host the majority of V (Prytulak et al., 2017). A selfconsistent model of fractional crystallisation of cotectic phases (Fig. 3a), following Prytulak et al. (2017), shows that the evolution of Re concentrations in the Hekla lavas can be reproduced if the partition coefficient of Re in magnetite ( $D_{\text{Re}}^{\text{mag}}$ ) is  $\sim 50$ . Similar to this study, Righter et al. (1998) observed a sharp decrease in Re concentrations in samples from Volcán Alcedo (Galapagos), from 0.61 ng/g in icelandite to 0.026 ng/g in rhyolite along the FeO and TiO2 depletion trend. These same authors measured an extremely high Re content in a magnetite separate (~40 ng/g) and concluded that magnetite is a significant host phase for Re, with an estimated  $D_{\rm Re}^{\rm mag}$  = 20–50 for a sulfide-free system. In support of this argument, Mallmann and O'Neill (2007) suggested that  $Re^{4+}$  has a partitioning behaviour similar to  $Ti^{4+}$  and could substitute for  $Ti^{4+}$  in the solid phase. Note that  $fO_2$  (which is commonly reported in log units relative to the fayalite-magnetite-quartz buffer, FMQ) of the Icelandic magmas is close to FMQ (Moune et al., 2007) so is relatively higher than in average MORB, while for the Alcedo (Galapagos) suite, the estimated  $fO_2$  is more reducing, ~FMQ-3 (Righter *et al.*, 1998). Lower  $fO_2$  would result in higher fraction of Re as Re<sup>4+</sup>, favouring dissolution of Re in common upper mantle minerals as well as in magnetite (Mallmann and O'Neill, 2007; Liu and Li, 2023). The similar  $D_{\text{Re}}^{\text{mag}}$  estimated for the two suites regardless of varying fO<sub>2</sub> may be due to a compositional effect. In addition, it is possible that Re remains compatible in magnetite in anhydrous systems (e.g., both the Hekla and the Alcedo suites; Geist et al., 2021;



**Figure 1** (a) A compilation of Re contents in igneous rock samples from the GEOROC database (http://georoc.eu; DIGIS Team, 2023) and from this study (Hekla lavas). (b) Re isotope ( $\delta^{187}$ Re) variations with MgO content in the Hekla lavas. Uncertainties on  $\delta^{187}$ Re represent the 2 s.d. of repeat multi-collector ICP-MS measurements on the same sample (or 2 s.e. internal error if there was only one measurement), or the long-term reproducibility for the standard solution (ICP; 0.11 ‰), whichever is larger (Table S-2).

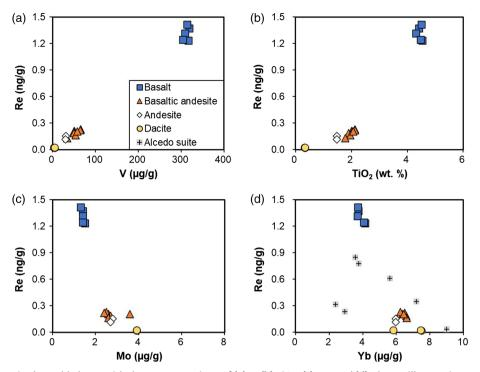
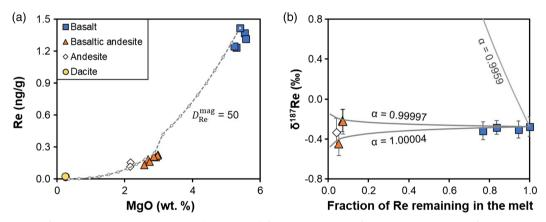


Figure 2 Revariations in the Hekla lavas with the concentrations of (a) V, (b) TiO<sub>2</sub>, (c) Mo and (d) Yb. Ancillary major and trace element data are given in Table S-3. In (d), Alcedo suite data from Righter *et al.* (1998) are plotted in grey for comparison. Error bars on the data are smaller than the size of symbols.



**Figure 3** (a) Cotectic fractional crystallisation model (dashed line) for the evolution of Re in Hekla lavas. The fractionating assemblage at Hekla consists of orthopyroxene, plagioclase, clinopyroxene and (titano)magnetite (Sigmarsson *et al.*, 1992; Geist *et al.*, 2021). (b) Rayleigh fractionation model (solid lines) for assessing the extent of Re isotope fractionation during magma processes. Details of the modelling approach are given in Supplementary Information.

Righter *et al.*, 1998) but is incompatible in hydrous systems, analogous to some high field strength elements (Nielsen and Beard, 2000).

Although it is generally accepted that Re is compatible in sulfide minerals under relatively reduced environments (*e.g.*, Fonseca *et al.*, 2007), we found no evidence for the partitioning of Re into sulfides in the Hekla lavas. While some studies found traces of sulfide saturation and mineral formation in the Hekla lavas (Geist *et al.*, 2021), others did not (Moune *et al.*, 2007). The expected loss of molybdenum (Mo), another chalcophile element, due to sulfide extraction was also not observed (Yang *et al.*, 2015). High-pressure experiments conducted at ~FMQ–1.8 to FMQ+1.5 show a strong correlation between the partition coefficients of Re and Mo between sulfide liquid, monosulfide solid solution and silicate melts (Feng and Li, 2019), suggesting similar partitioning behaviours of Re and Mo between these phases. In the Hekla lavas, however, we find that the concentration of Re decreases with increasing Mo (Fig. 2c). We note that Hekla lavas do show a pronounced drop in sulfur (S) concentrations through two orders of magnitude from the basalt to the andesite and dacite (Table S-3), but this is likely the result of sulfur degassing (Moune *et al.*, 2007).

Whether Re and ytterbium (Yb) share a similar degree of incompatibility during differentiation is debated. Although early studies on mantle-derived magmas (*e.g.*, Hauri and Hart, 1997; Sun *et al.*, 2003a) found roughly constant Yb/Re ratios, others suggested that the Re-Yb similarity is not ubiquitous (*e.g.*, Mallmann and O'Neill 2007; Li, 2014). We show clearly

Letter

that, in the Hekla lavas, Re is not enriched in evolved rocks (basaltic andesite, andesite, dacite) in the same way as Yb; Righter *et al.* (1998) observed a similar relationship between Re and Yb in their Galapagos icelandite to rhyolite sequence (Fig. 2d).

A compilation of Re concentrations in igneous rock samples (basalt, basaltic andesite, andesite and dacite) from the GEOROC database is presented in Figure 1a. Rhenium concentrations appear to increase with decreasing MgO, to a Re concentration peak at ~5 wt. % MgO, which could be primarily explained by the incompatibility of Re in common mafic phases, such as olivine and clinopyroxene. Whilst global igneous suites have varying degrees of sulfide saturation such that sequestration of Re by sulfide is plausible (*e.g.*, Feng and Li, 2019; Liu and Li, 2023), we propose that at lower MgO, crystallisation of oxide minerals also exerts a control on the behaviour of Re.

No resolvable Re isotope fractionation during magnetite crystallisation. Despite the very large range in Re concentrations, there is no statistically significant difference, within uncertainties, between the  $\delta^{187}$ Re values for different types of rocks (basalt, basaltic andesite and andesite) of the Hekla suite. No clear trend or systematic variation in  $\delta^{187}$ Re values is observed when plotted against concentrations of MgO, SiO<sub>2</sub>, TiO<sub>2</sub>, S, V, Mo, Yb or Re in the Hekla lavas. (Figs. 1b, S-1). The Hekla lava samples showed an average  $\delta^{187}$ Re of  $-0.30 \pm 0.14$  ‰ (2 s.d., n = 8).

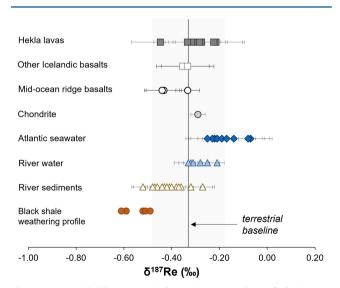
The relatively constant  $\delta^{187}$ Re (despite systematically varying Re concentrations) during magmatic evolution implies minor Re isotope fractionation between the crystallising minerals and silicate melt. In general, the magnitude of equilibrium isotope fractionation in high-temperature geological environments depends on differences in bond strength, which are dominantly related to oxidation states and cation coordination. When the solid phase is an oxide, such as (titano)magnetite, Re likely occurs in the +4 state as ReO2 (Righter et al., 1998; Xiong and Wood, 1999). In the silicate melt, Re is mainly found as  $ReO_2$  $(Re^{4+})$  and  $ReO_3$   $(Re^{6+})$  species at typical terrestrial magma oxygen fugacities (Xiong and Wood, 1999; Ertel et al., 2001); Re<sup>6+</sup> is highly incompatible in mantle minerals (Mallmann and O'Neill, 2007; Liu and Li, 2023). No experimentally determined isotope fractionation factor between different Re molecules has been reported, but we adopt the electronic structure modelling by Miller *et al.* (2015) as a first approximation. Of all the  $Re^{4+}$ and Re7+ species investigated, excluding Re in the thiolated form, the net equilibrium fractionation factor ( $\alpha$ ) of Re, considering the combined mass dependent and nuclear volume effects at estimated Hekla magmatic temperatures of ~1000 °C (Geist et al., 2021), is very close to unity: ~0.99997 to 1.00004 (Miller *et al.*, 2015; assuming  $\alpha = e^{\delta^{187} \text{Re}_{\text{Re}^{4+}} - \delta^{187} \text{Re}_{\text{Re}^{7+}}}$ ). We may expect the equilibrium isotope fractionation between Re4+ and Re6+ oxides to be even smaller. If we apply 0.99997 and 1.00004 as an estimation for the bulk Re isotope fractionation factor, then a Rayleigh fractionation model suggests that crystallisation of magnetite would lead to only subtly heavier or lighter  $\delta^{187}$ Re in the residual melt (Fig. 3b). The very subtle Re isotope fractionation in compositionally evolved lithologies may not be resolvable at current levels of precision.

The absence of significant Re isotope fractionation during magmatic processes at Hekla supports magnetite crystallisation as the dominant process instead of Re degassing. The volatility of Re has been reported in several magmatic systems (*e.g.*, Norman *et al.*, 2004), but kinetic isotope fractionation of Re is expected during degassing. The theoretical maximum Rayleigh fractionation coefficient ( $\alpha$ ) during vaporisation as Re<sub>2</sub>O<sub>7</sub> gas can be calculated as the inverse square root of the mass of the Re isotopes ( $\sqrt{481.899/485.905} = 0.9959$ ) (*e.g.*, Richter *et al.*, 2007).

If degassing of Re is the dominant process during the evolution of the Hekla lavas, we would expect the  $\delta^{187}$ Re in the residual silicate melts to become progressively heavier; this model is illustrated in Figure 3b, which does not agree with the observed relatively narrow range (-0.45 to -0.22 ‰). Given the volatile behaviour of Re and that the Re isotope system is insensitive to fractional crystallisation,  $\delta^{187}$ Re can potentially be used as a discriminant of Re degassing in magmatic processes.

Implications for a first estimate of a Re isotope terrestrial baseline. Whilst degassing of Re and post-eruption alteration have the potential to modify the Re isotope signature, we have been able to demonstrate that Re isotope fractionation between crystallising minerals (magnetite) and silicate melt during magmatic processes is not analytically resolvable at the current stage. Un-degassed and unaltered igneous rocks therefore have the potential to infer the Re isotopic composition of their source. Although sourced from different tectonic settings and mantle depths, our analysed other Icelandic basalts (RP80C-1 and BUR20-09) and MORBs (from the Atlantic, Pacific and Indian Oceans) also show limited Re isotopic variability (-0.44 to -0.33 ‰), overlapping with the Hekla lava  $\delta^{187}$ Re (-0.45 to -0.22 ‰) (Table S-2; Fig. 4). We note that these Re isotope values are also indistinguishable within uncertainty from the  $\delta^{187}$ Re of carbonaceous chondrite (-0.29 ± 0.03 ‰, CV3 Allende; Dellinger et al., 2020; Fig. 4), as well as our analysed standard reference materials BHVO-2 (Hawaiian basalt), BIR-1 (Icelandic basalt) and BCR-2 (Columbia River Flood basalt) (Table S-1).

With the current data, the restricted range in  $\delta^{187}$ Re values of the compositionally diverse igneous samples (eight Hekla lavas, two other Icelandic basalts, three MORBs, one chondrite) makes it possible to propose a first estimate of a terrestrial baseline for Re isotopes ( $-0.33 \pm 0.15 \%$ , 2 s.d., n = 14). Available Re isotope data (Fig. 4) suggest that the  $\delta^{187}$ Re of Atlantic seawater ( $-0.17 \pm 0.12 \%$ , 2 s.d., n = 12; Dickson *et al.*, 2020) is isotopically heavy compared to this baseline. Whilst the only published  $\delta^{187}$ Re values for river water ( $-0.29 \pm 0.09 \%$ , 2 s.d., n = 10; Dellinger *et al.*, 2021) are within the baseline range, sedimentary rock  $\delta^{187}$ Re from New Albany shales (around -0.6 %;



**Figure 4** Available terrestrial Re isotope data (relative to NIST3143) measured to date. Data are from this study (Hekla lavas, other Icelandic basalts, MORBs; Table S-2), Dellinger *et al.* (2020; carbonaceous chondrite), Dickson *et al.* (2020; Atlantic seawater), Dellinger *et al.* (2021; Mackenzie River water and river sediments) and Miller *et al.* (2015; New Albany shale).

Miller *et al.*, 2015) and Mackenzie River sediments (around -0.52 to -0.27 ‰; Dellinger *et al.*, 2021) all exhibit offsets to lighter isotopic values. This illustrates notable isotopic variability during the surface cycling of Re, both in terms of weathering processes on land, likely *via* preferential oxidation of reactive phases with heavy  $\delta^{187}$ Re (Dellinger *et al.*, 2021), and in terms of isotopically light sinks for Re in the oceans and/or input of Re to the oceans from other sources that are yet to be discovered (Dickson *et al.*, 2020). While there is a clear need for extending the analysis of stable Re isotopes in the Earth's igneous reservoirs, results from this study are pivotal for interpreting the causes of Re isotope variations in low-temperature natural environments.

# Acknowledgements

This work was funded by Natural Environment Research Council UK Standard Grant to RGH, AJD, and JP (NE/T001119). Hekla lava samples were collected by PS & KB between 2009 and 2010 and MORB samples were provided by KB; we thank Matthew Thirlwall for providing the Icelandic basalt RP80C-1. We thank Bernhard Peucker-Ehrenbrink, an anonymous reviewer, and the editor Raúl Fonseca for their valuable comments that have improved the quality of this manuscript.

Editor: Raul O.C. Fonseca

# Additional Information

**Supplementary Information** accompanies this letter at https://www.geochemicalperspectivesletters.org/article2402.



© 2024 The Authors. This work is distributed under the Creative Commons Attribution 4.0 License, which permits unrestricted use,

distribution, and reproduction in any medium, provided the original author and source are credited. Additional information is available at http://www.geochemicalperspectivesletters.org/ copyright-and-permissions.

Cite this letter as: Wang, W., Dickson, A.J., Stow, M.A., Dellinger, M., Burton, K.W., Savage, P.S., Hilton, R.G., Prytulak, J. (2024) Rhenium elemental and isotopic variations at magmatic temperatures. *Geochem. Persp. Let.* 28, 48–53. https://doi.org/10.7185/geochemlet.2402

#### References

- BIRCK, J.L., BARMAN, M.R., CAPMAS, F. (1997) Re-Os Isotopic Measurements at the Femtomole Level in Natural Samples. *Geostandards Newsletter* 21, 19–27. https://doi.org/10.1111/j.1751-908X.1997.tb00528.x
- DELLINGER, M., HILTON, R.G., NOWELL, G.M. (2020) Measurements of rhenium isotopic composition in low-abundance samples. *Journal of Analytical Atomic Spectrometry* 35, 377–387. https://doi.org/10.1039/C9JA00288J
- DELLINGER, M., HILTON, R.G., NOWELL, G.M. (2021) Fractionation of rhenium isotopes in the Mackenzie River basin during oxidative weathering. *Earth* and Planetary Science Letters 573, 117131. https://doi.org/10.1016/j.epsl. 2021.117131
- DICKSON, A.J., HSIEH, Y.-T., BRYAN, A. (2020) The rhenium isotope composition of Atlantic Ocean seawater. *Geochimica et Cosmochimica Acta* 287, 221–228. https://doi.org/10.1016/j.gca.2020.02.020
- DIGIS Team (2023) GEOROC Compilation: Rock Types, GRO.data, V9. https:// doi.org/10.25625/2JETOA
- ERFEL, W., O'NEILL, H.ST.C., SYLVESTER, P.J., DINGWELL, D.B., SPETTEL, B. (2001) The solubility of rhenium in silicate melts: Implications for the geochemical properties of rhenium at high temperatures. *Geochimica et Cosmochimica Acta* 65, 2161–2170. https://doi.org/10.1016/S0016-7037(01)00582-8

- FENG, L., LI, Y. (2019) Comparative partitioning of Re and Mo between sulfide phases and silicate melt and implications for the behavior of Re during magmatic processes. *Earth and Planetary Science Letters* 517, 14–25. https://doi.org/10.1016/j.epsl.2019.04.010
- FONSECA, R.O.C., MALLMANN, G., O'NEILL, H.ST.C., CAMPBELL, I.H. (2007) How chalcophile is rhenium? An experimental study of the solubility of Re in sulphide mattes. *Earth and Planetary Science Letters* 260, 537–548. https:// doi.org/10.1016/j.epsl.2007.06.012
- GEIST, D., HARPP, K., OSWALD, P., WALLACE, P., BINDEMAN, I., CHRISTENSEN, B. (2021) Hekla Revisited: Fractionation of a Magma Body at Historical Timescales. *Journal of Petrology* 62, egab001. https://doi.org/10.1093/petrology/egab001
- HAURI, E.H., HART, S.R. (1997) Rhenium abundances and systematics in oceanic basalts. *Chemical Geology* 139, 185–205. https://doi.org/10.1016/S0009-2541(97)00035-1
- Li, Y. (2014) Comparative geochemistry of rhenium in oxidized arc magmas and MORB and rhenium partitioning during magmatic differentiation. *Chemical Geology* 386, 101–114. https://doi.org/10.1016/j.chemgeo.2014. 08.013
- LIU, R., HU, L., HUMAYUN, M. (2017) Natural variations in the rhenium isotopic composition of meteorites. *Meteoritics & Planetary Science* 52, 479–492. https:// doi.org/10.1111/maps.12803
- LIU, Z., LI, Y. (2023) Experimental constraints on the behavior of Pt and Re in oxidized arc magmas. *Earth and Planetary Science Letters* 603, 117986. https:// doi.org/10.1016/j.epsl.2022.117986
- MALLMANN, G., O'NEILL, H.ST.C. (2007) The effect of oxygen fugacity on the partitioning of Re between crystals and silicate melt during mantle melting. *Geochimica et Cosmochimica Acta* 71, 2837–2857. https://doi.org/10.1016/j. gca.2007.03.028
- McDonough, W.F., Sun, S.-s. (1995) The composition of the Earth. *Chemical Geology* 120, 223–253. https://doi.org/10.1016/0009-2541(94)00140-4
- MILLER, C.A., PEUCKER-EHRENBRINK, B., BALL, L. (2009) Precise determination of rhenium isotope composition by multi-collector inductively-coupled plasma mass spectrometry. *Journal of Analytical Atomic Spectrometry* 24, 1069– 1078. https://doi.org/10.1039/B818631F
- MILLER, C.A., PEUCKER-EHRENBRINK, B., SCHAUBLE, E.A. (2015) Theoretical modeling of rhenium isotope fractionation, natural variations across a black shale weathering profile, and potential as a paleoredox proxy. *Earth and Planetary Science Letters* 430, 339–348. https://doi.org/10.1016/j.epsl.2015.08.008
- MOUNE, S., SIGMARSSON, O., THORDARSON, T., GAUTHIER, P.J. (2007) Recent volatile evolution in the magmatic system of Hekla volcano, Iceland. *Earth and Planetary Science Letters* 255, 373–389. https://doi.org/10.1016/j.epsl.2006. 12.024
- NIELSEN, R.L., BEARD, J.S. (2000) Magnetite-melt HFSE partitioning. *Chemical Geology* 164, 21–34. https://doi.org/10.1016/S0009-2541(99)00139-4
- NORMAN, M.D., GARCIA, M.O., BENNETT, V.C. (2004) Rhenium and chalcophile elements in basaltic glasses from Ko'olau and Moloka'i volcanoes: Magmatic outgassing and composition of the Hawaiian plume. *Geochimica et Cosmochimica Acta* 68, 3761–3777. https://doi.org/10.1016/j.gca.2004.02. 025
- PEUCKER-EHRENBRINK, B., JAHN, B.-M. (2001) Rhenium-osmium isotope systematics and platinum group element concentrations: Loess and the upper continental crust. *Geochemistry, Geophysics, Geosystems* 2, 2001GC000172. https://doi.org/10.1029/2001GC000172
- PRYTULAK, J., SOSSI, P.A., HALLIDAY, A.N., PLANK, T., SAVAGE, P.S., WOODHEAD, J.D. (2017) Stable vanadium isotopes as a redox proxy in magmatic systems? *Geochemical Perspectives Letters* 3, 75–84. https://doi.org/10.7185/ geochemlet.1708
- RICHTER, F.M., JANNEY, P.E., MENDYBAEV, R.A., DAVIS, A.M., WADHWA, M. (2007) Elemental and isotopic fractionation of Type B CAI-like liquids by evaporation. *Geochimica et Cosmochimica Acta* 71, 5544–5564. https://doi.org/10. 1016/j.gca.2007.09.005
- RIGHTER, K., CHESLEY, J.T., GEIST, D., RUIZ, J. (1998) Behavior of Re during Magma Fractionation: an Example from Volcán Alcedo, Galápagos. *Journal of Petrology* 39, 785–795. https://doi.org/10.1093/petroj/39.4.785
- RIGHTER, K., CAMPBELL, A.J., HUMAYUN, M., HERVIG, R.L. (2004) Partitioning of Ru, Rh, Pd, Re, Ir, and Au between Cr-bearing spinel, olivine, pyroxene and silicate melts. *Geochimica et Cosmochimica Acta* 68, 867–880. https://doi.org/10. 1016/j.gca.2003.07.005
- SAVAGE, P.S., GEORG, R.B., WILLIAMS, H.M., BURTON, K.W., HALLIDAY, A.N. (2011) Silicon isotope fractionation during magmatic differentiation. *Geochimica* et Cosmochimica Acta 75, 6124–6139. https://doi.org/10.1016/j.gca.2011. 07.043
- SIGMARSSON, O., CONDOMINES, M., FOURCADE, S. (1992) A detailed Th, Sr and O isotope study of Hekla: differentiation processes in an Icelandic volcano.



- SIGMARSSON, O., BERGÞÓRSDÓTTIR, I.A., DEVIDAL, J.-L., LARSEN, G., GANNOUN, A. (2022) Long or short silicic magma residence time beneath Hekla volcano, Iceland? Contributions to Mineralogy and Petrology 177, 13. https://doi. org/10.1007/s00410-021-01883-5
- SMOLIAR, M.I., WALKER, R.J., MORGAN, J.W. (1996) Re-Os Ages of Group IIA, IIIA, IVA, and IVB Iron Meteorites. *Science* 271, 1099–1102. https://doi.org/10. 1126/science.271.5252.1099
- SUN, W., ARCULUS, R.J., BENNETT, V.C., EGGINS, S.M., BINNS, R.A. (2003a) Evidence for rhenium enrichment in the mantle wedge from submarine arc–like volcanic glasses (Papua New Guinea). *Geology* 31, 845–848. https://doi.org/ 10.1130/G19832.1
- SUN, W., BENNETT, V.C., EGGINS, S.M., ARCULUS, R.J., PERFIT, M.R. (2003b) Rhenium systematics in submarine MORB and back-arc basin glasses: laser ablation ICP-MS results. *Chemical Geology* 196, 259–281. https://doi.org/10.1016/ S0009-2541(02)00416-3
- XIONG, Y., WOOD, S.A. (1999) Experimental determination of the solubility of ReO<sub>2</sub> and the dominant oxidation state of rhenium in hydrothermal solutions. *Chemical Geology* 158, 245–256. https://doi.org/10.1016/S0009-2541(99) 00050-9
- XUE, S., LI, Y. (2022) Pyrrhotite–silicate melt partitioning of rhenium and the deep rhenium cycle in subduction zones. *Geology* 50, 232–237. https://doi.org/ 10.1130/G49374.1
- YANG, J., SIEBERT, C., BARLING, J., SAVAGE, P., LIANG, Y.-H., HALLIDAY, A.N. (2015) Absence of molybdenum isotope fractionation during magmatic differentiation at Hekla volcano, Iceland. *Geochimica et Cosmochimica Acta* 162, 126–136. https://doi.org/10.1016/j.gca.2015.04.011